

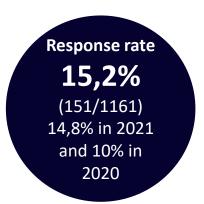
Results of GRTgaz 2022 customer satisfaction survey

From March 8th to April 1st 2022

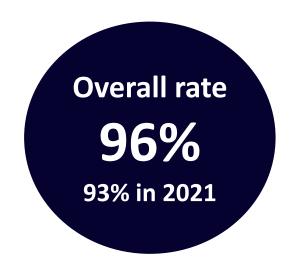
Made with Vocaza, software made for customer experience management









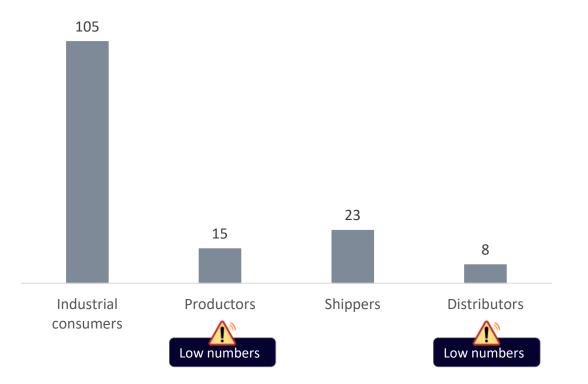


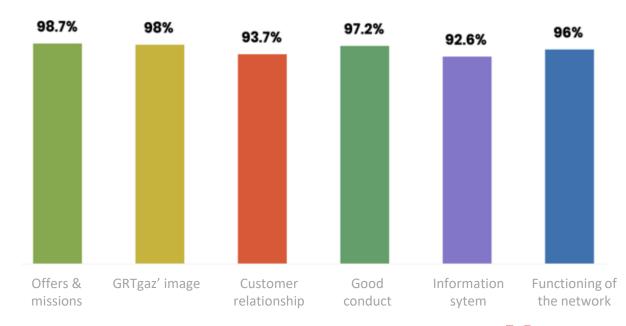


Number of respondants per category



Satisfaction rate by section



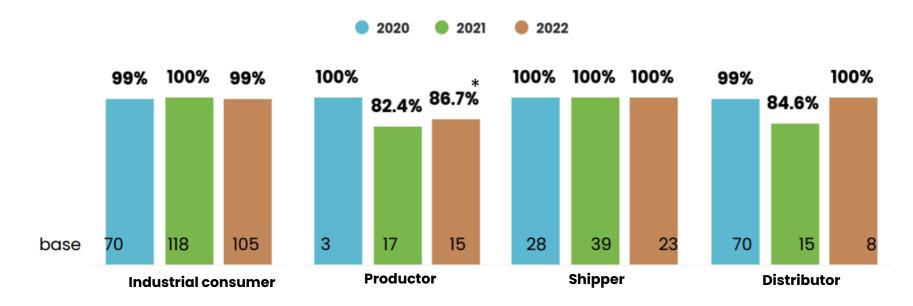


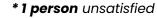


Satisfaction rate 98% 97.3% in 2021 and 98% in 2020

1ST SECTION: GRTGAZ' IMAGE

Overall, you would say that of GRTgaz you have a ...



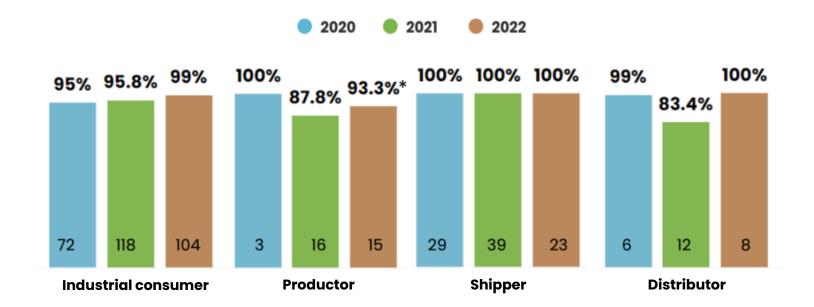




2ND SECTION: OFFERS & MISSIONS OF GRTGAZ

Satisfaction rate
98.7%
95.1% in 2021
and 98% in
2020

Overall, what is your satisfaction level regarding the offer and services that GRTgaz provides?







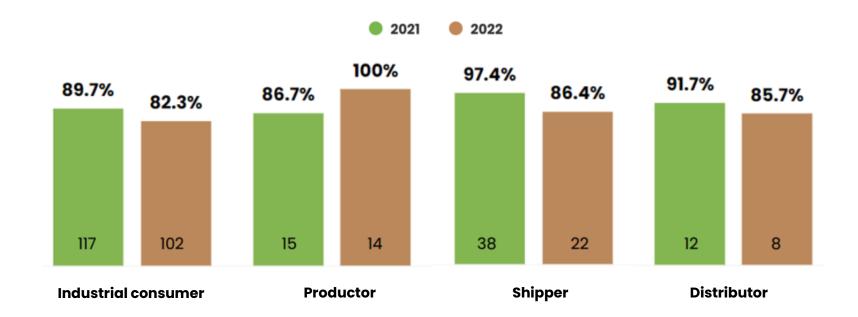
2ND SECTION: OFFERS & MISSIONS OF GRTGAZ





Satisfaction rate
84%
91% in 2021

Are you satisfied with GRTgaz' actions in favor of the energy transition?

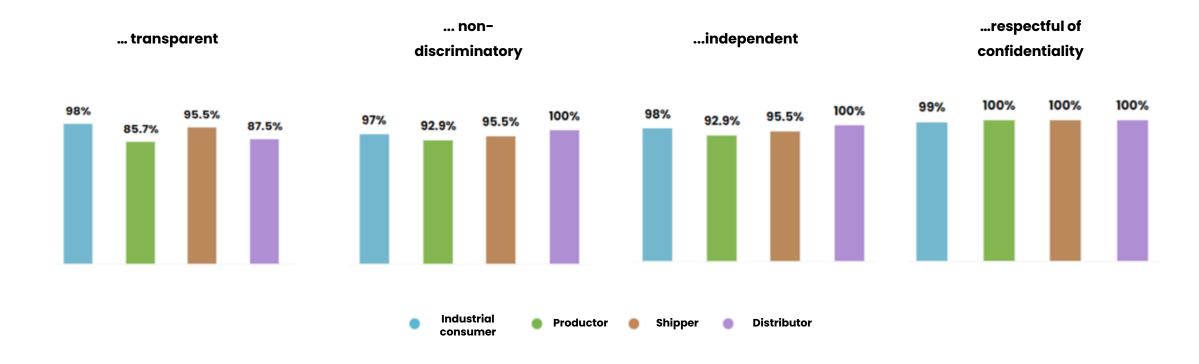




Satisfaction rate 97.2% 95.6% in 2021 and 93% in 2020

3RD SECTION: GOOD CONDUCT

According to you, GRTgaz, as an operator, is






Satisfaction rate 96% 100% in 2021 and 94% in 2020

4TH SECTION: CUSTOMER RELATIONSHIP

Overall, what is your satisfaction level regarding your customer relationship with GRTgaz?



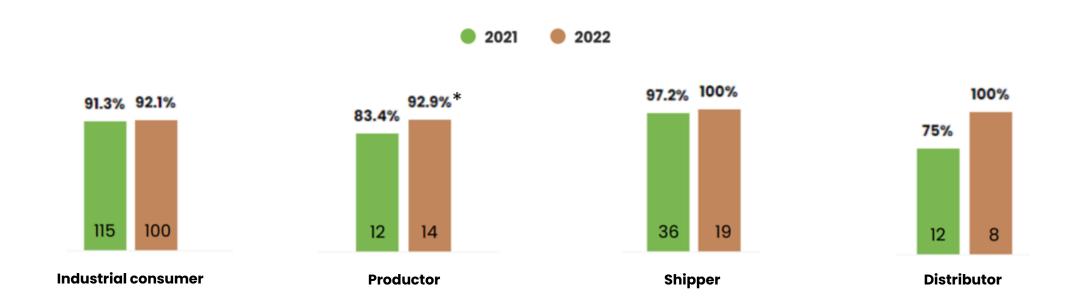




4TH SECTION: CUSTOMER RELATIONSHIP CUSTOMER-ORIENTED COMPANY



Do you view GRTgaz as a customer-oriented company?



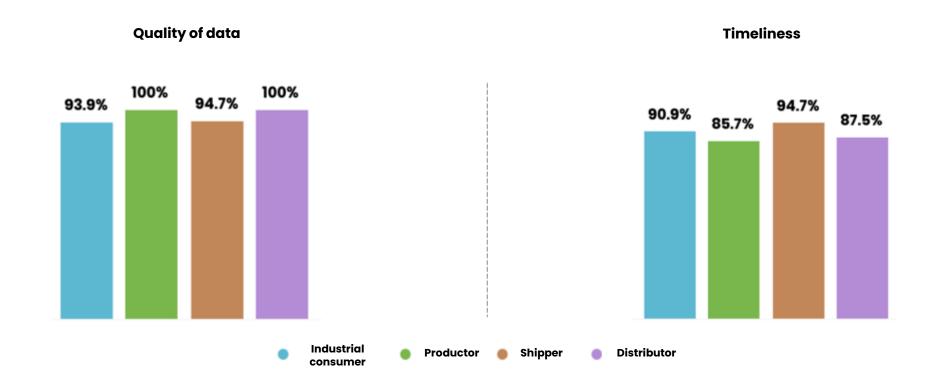




5TH SECTION: INFORMATION SYSTEM



About data provided by GRTgaz, what is your satisfaction level regarding:

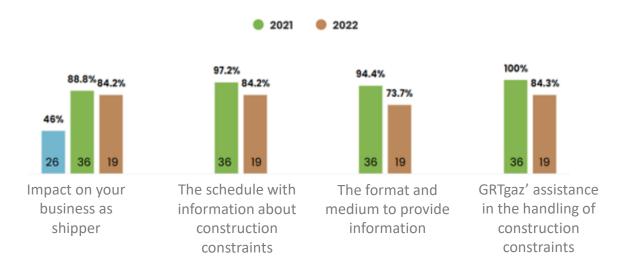




6TH SECTION: FUNCTIONING OF THE NETWORK AND CONSTRUCTION

Shippers

About GRTgaz 2021 network maintenance program, what is your satisfaction level regarding :



Industrial consumers, Distributors & Productors

About construction work done on GRTgaz facilities in 2021, what is your satisfaction level regarding:

