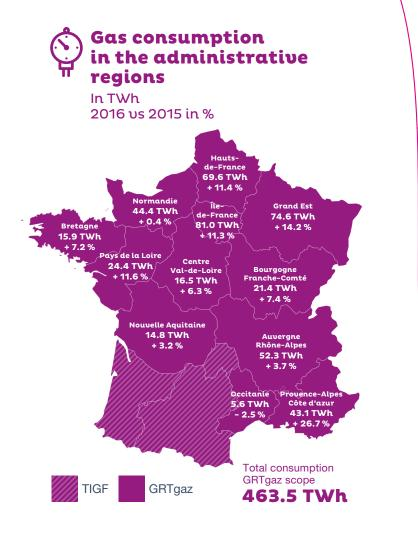




GRTGQZ is one of the European leaders of natural gas transmission and a world expert of gas transmission networks and systems. In France, GRTgaz owns and operates 32,456 km of buried pipes and 28 compression stations to ship gas between suppliers and consumers (distributors or industrial companies directly connected to the transmission network). GRTgaz fulfils public service missions to ensure the continuity of supply to consumers and sells transmission services to users of the network.

An actor of the energy transition, GRTgaz invests in innovative solutions to adapt its network and reconcile competitiveness with security of supply and preservation of the environment.

www.grtgaz.com





Pipes

0

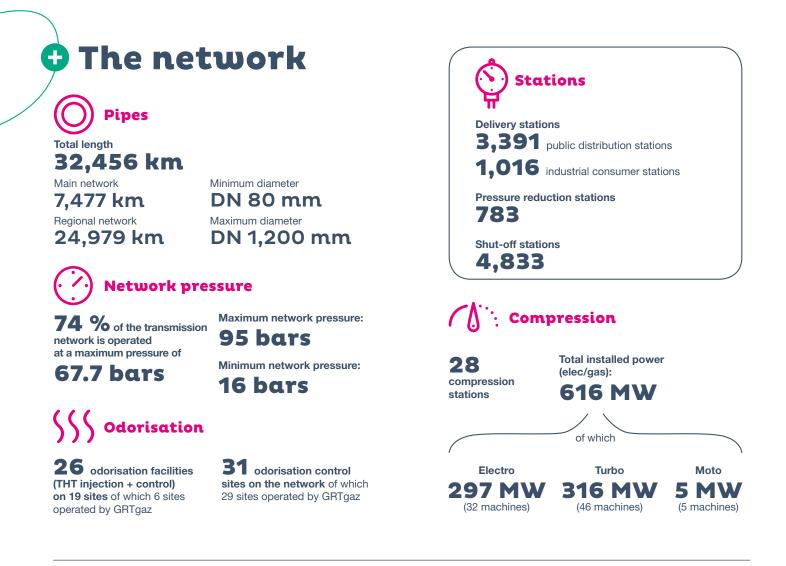
Santerre Artery: 33 km in DN* 900

 Arc de Dierrey: commissioning of the Dierrey-Voisines
120 km segment in DN* 1200

Interconnection stations

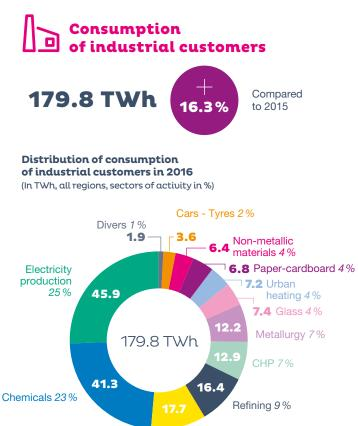
_ Voisines (52) _ Méry-sur-Cher (18)

Connection of the public distribution of Villers-Faucon (80)



Quantities of natural gas consumed

Consumption in GRTgaz areas ⁴	2016	2015	2016 / 2015	
Direct customers	179.8 TWh	154.6 TWh	+ 16.3 %	
Raw public distrib.	283.7 TWh	266.7 TWh	+ 6.4 %	
Public distrib. corrected for weather	277.6 TWh	278.4 TWh	- 0.3 %	
Raw total	463.5 TWh	421.3 TWh	+ 9.9 %	
Total corrected for weather	457.4 TWh	433.1 TWh	+ 5.7 %	



4 - Excluding maintenance and self-consumption activities of the GRTgaz network.

Agri-food 10 %

Quantities of natural gas transported

Raw data, i.e. not corrected for weather vagaries

The quantities of natural gas transported by GRTgaz are calculated:

- either as the sum of inputs into the network (LNG terminals, other transmission networks, storage extraction),
- or as the sum of the outputs from the network (other transmission networks, consumption, injections into storage).

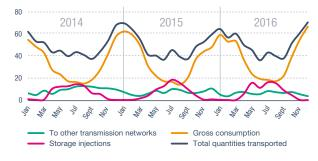
	Inputs into the GRTgaz network			Outputs from the GRTgaz network			
Period	LNG terminals	From other transmission networks	Storage extraction	To other transmission networks	Consumption	Storage injections	Total quantities transported
2016	79.5 TWh	452.9 TWh	84.7 TWh	72.7 TWh	465.3 TWh	79.1 TWh	617.1 TWh
2015	64.9 TWh	444.4 TWh	80.7 TWh	88.4 TWh	423.2 TWh	78.3 TWh	589.9 TWh
2016 / 2015	+ 22.4%	+ 1.9%	+ 5.0%	- 17.8%	+ 9.9%	+ 1.1%	+ 4.6 %

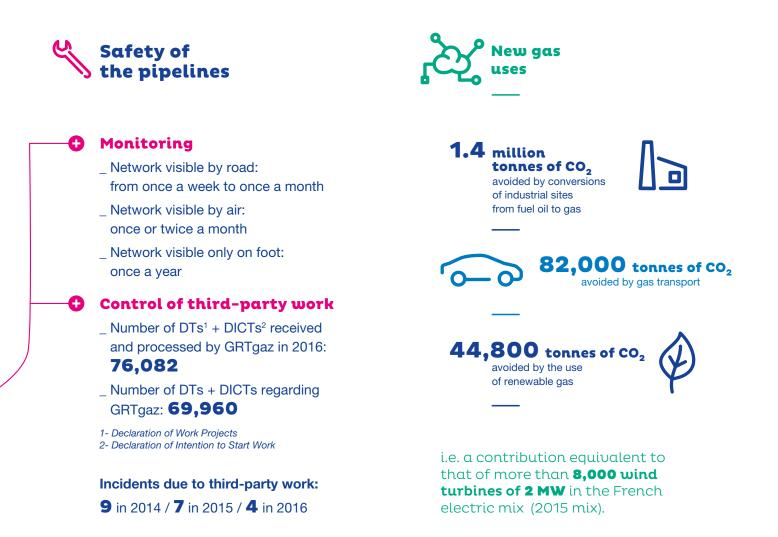
3- These are quantities consumed by the large consumers connected directly to the GRTgaz network, by consumers connected to the public distribution networks supplied by GRTgaz and by GRTgaz itself for its own needs, in particular the operation of its compression stations.

Inputs into the GRTgaz network



Outputs from the GRTgaz network







131 shipper customers at the end of 2016

19 distribution network managers connected

764 active industrial customers in 2016, including 13 electricity production plants using natural gas at the end of 2016



906 TWh traded through gas hubs (PEG Nord and TRS)



Sales revenue	€1,993m
EBITDA	€1,159m
Net recurring income	€384m





2,274 Men 642 women

of which Operatives Supervisors Executives 352





Health and safety at work

Frequency rate: 0.7

Expanded frequency index: 8.3

Severity rate: 0.02



REAU VERITAS







Scan this QRcode to find the figures online!

Head Office Immeuble Bora 6, rue Raoul Nordling 92270 Bois-Colombes Phone: 01 55 66 44 00

grtgaz.com

opendata.grtgaz.com

